

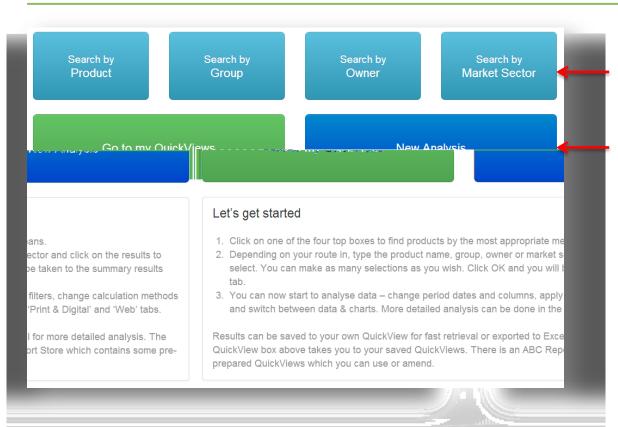
User Guide

Features



<u>Launchpad</u>	3
<u>Summary</u>	4
Print & Digital	5
<u>Web</u>	6
<u>Charts</u>	7
My QuickViews	8

Launchpad





This is the equivalent to a home page

Search by product, group, owner or market sector

Access my QuickViews or start a New Analysis

Summary



_										
		Select Products	Last 3 months	; 📆 🖸	alculation: Simple	e sum 🔻		←		Choose between data or charts, add o
										delete products, change date range o
Sun	nmary Prin	nt & Digital Web	Event							calculation
									_	Filter data, show/hide columns and
									8	export to Excel
AB	Period	Product	Market Sector	Platform	Total	+/- LP	% LP	+/- LY	<u></u>	
J.	Dec 2012	guardian.co.uk (W	News & current aff	Web	3,681,821	-279,345	-7.05%	744,751	2	
\mathbf{k}	Dec 2012	MailOnline (Web)	News & current aff	Web	7,038,933	-70,270	-0.99%	2,200,793	4	
۶.	Gec 2012	Millior Group Digit	News & current an	wep	009,010	02,100	1.00%	132,003		View the latest certificates
P	Dec 2012	Telegraph (Web)	News & current aff	Web	2,810,393	-168,389	-5.65%	654,392	3	
JL)	Dec 2012	The Independent (News & current aff	Web	970,899	117,590	13.78%	212,375	2	
P	Dec 2012	The Sun (Web)	News & current aff	Web	1,562,470	1,952	0.13%	223,393	1	
J.	Dec 2012	Daily Express (Print)	Morning Mid Market	Print	529,096	-8,140	-1.52%	-67,319	-1	
Æ	Dec 2012	Daily Mail (Print)	Morning Mid Market	Print	1,844,569	-27,008	-1.44%	-150,339		
J.	Dec 2012	Daily Mirror (Print)	Morning Popular	Print	1,034,641	-10,299	-0.99%	-57,541		
A	Dec 2012	Daily Record (Print)	Morning Popular	Print	250,096	-3,522	-1.39%	-24,409	•	
4									•	

Print & Digital



Select Pr	oducts Last 12	months 📆	Calcul	ation: Simple sum •				
& Digital	Web Event	←					Summary	Prin
	۳)				F			
d drop it h	nere to group by tha	t column					Drag a colu	mn ar
uct	Market Sector	Platform	Region	Category	Rate	No Issu 🌥	Period 🧲	Proc
Health	Men's Lifestyle Ge	Digital Edit	United Kin	Newstrade and ot	At Basic Cover Price		Jan-Jun 2012	Men's
Health	Men's Lifestyle Ge	Digital Edit	United Kin	Newstrade and ot	Below BCP but no		Jan-Jun 2012	Men's
Health	Men's Lifestyle Ge	Digital Edit	United Kin	Newstrade and ot	Less than 50% of		Jan-Jun 2012	Men's
Health	Men's Lifestyle Ge	Digital Edit	Other Cou	Newstrade and ot	At Basic Cover Price		Jan-Jun 2012	Men's
Health	Men's Lifestyle Ge	Digital Edit	Other Cou	Newstrade and ot	Below BCP but no		Jan-Jun 2012	Men's
Health	ealth Men's Lifestyle Ge Digital E		Other Cou	Newstrade and ot	Less than 50% of		Jan-Jun 2012	Men's
Health	th Men's Lifestyle Ge Digital Edit Other 0		Other Cou	Single Copy Subs	Below BAR but no	low BAR but no		
		Dinitely Egitt	ورجي حاكا العجاد والبلي				- Jap	

Click the Print & Digital tab to filter newspapers, magazines, digital editions and digital publications

Provides greater insight to type of category and rate

Web

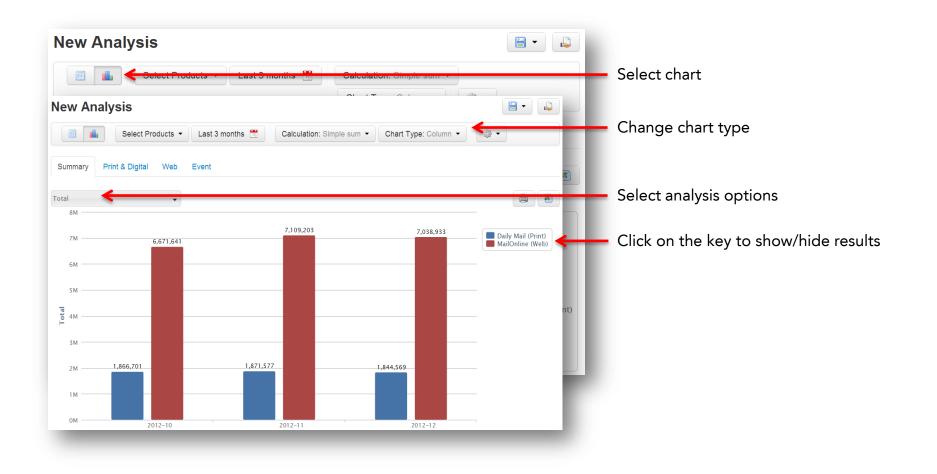


	Imalysis Image: Select Proc	lucts 🕶 Last 3 i	months 📆	Calculation: Simple sum	•	•	
Summary	Print & Digital	Web					Click Web tab to filter web data
					T		
Drag a co	lumn and drop it he	re to group by tha		Impressions (monthly)	Uningen (manthla)	A / 1 A	Provides analysis of monthly pa
Dec 2012	Mirror Group Digital		Region	Impressions (montiny)	9.941.710	37.0;	impressions and unique browse
Dec 2012	Mirror Group Digital		Other Cou		8,546,660	1,926,0	
Dec 2012	Telegraph			203,878,957	20.074.413	-1,551,5	
Dec 2012	Telegraph	News & current aff		161,269,025	36,550,434	590,3	
	guardian.co.uk		United Kin		24,211,724	-1,459,3	
Dec 2012							
	guardian.co.uk	News & current aff	Other Cou		44.401.005	-493.9	
Dec 2012	guardian.co.uk The Sun		Other Cou United Kin	138,248,460	44,401,005 11,489,320	-493,98 -1,081,19	
Dec 2012 Dec 2012				138,248,460 86,449,491			
Dec 2012 Dec 2012 Dec 2012 Dec 2012 Dec 2012	The Sun	News & current aff	United Kin Other Cou		11,489,320	-1,081,1	

Note: Average daily unique browsers are available on the summary page

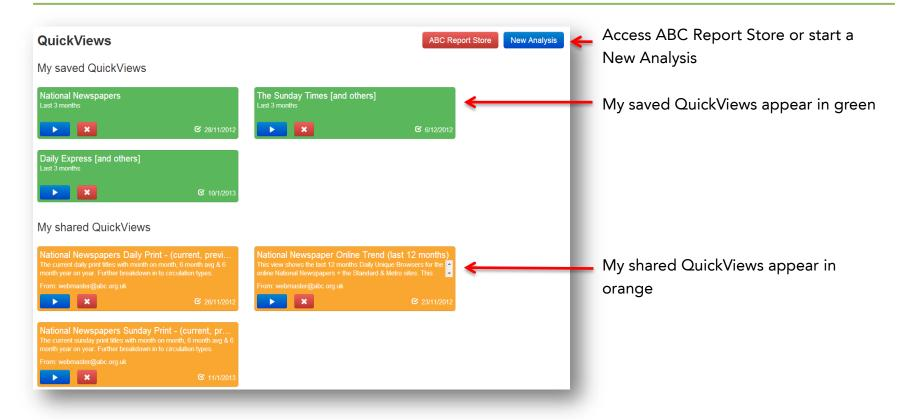
Charts





My QuickViews





 Note: Shared QuickViews can be deleted by the originator. Shared

 QuickViews transS 22117.08324985140h367/3559220.89 860 225.3 4(ele)(16)38340ev by te o514.5]

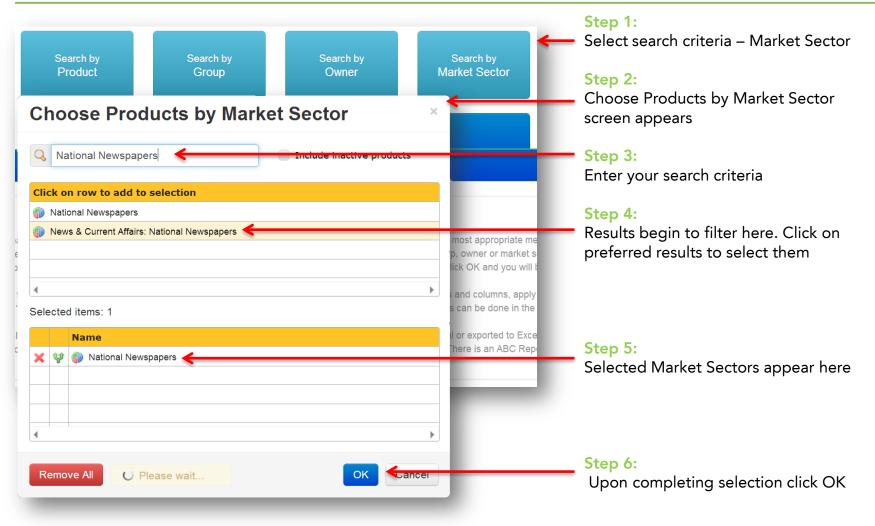
Functions



<u>Search</u>	10
Sorting	11
Show/Hide Columns	12
<u>Filtering</u>	13
<u>Changing Dates</u>	14
Drag and Drop	15
Saving	16
Sharing	17
Exporting	18

Search (Example – search by Market Sector)





Sorting



ABC	Period	Product	Market Sector	Platform	Total	+/- LP	% LP	+/-LY
JL)	Nov 2012	MailOnline (Web)	News & current aff	Web	7,1	437,562	6.56%	2,014,735
F	Dec 2012	MailOnline (Web)	News & current aff	Web	7,038,933	-70,270	-0.99%	2,200,793
۶L	Oct 2012	MailOnline (Web)	News & current aff	Web	6,671,641	305,016	4.79%	2,108,149
P	Nov 2012	guardian.co.uk (W	News & current aff	Web	3,961,166	51,652	1.32%	261,674
۶L	Oct 2012	guardian.co.uk (W	News & current aff	Web	3,909,514	276,177	7.60%	633,889
A	Dec 2012	guardian.co.uk (W	News & current aff	Web	3,681,821	-279,345	-7.05%	744,751
۶L	Nov 2012	Telegraph (Web)	News & current aff	Web	2,978,782	90,834	3.15%	631,280
A	Oct 2012	Telegraph (Web)	News & current aff	Web	2,887,948	208,028	7.76%	595,896
K	Dec 2012	Telegraph (Web)	News & current aff	Web	2,810,393	-168,389	-5.65%	654,392
	- 1	Tot 👻 🗸	+/-IP	% LP	2,384,895	-60,466	-2.47%	-330,578
			., .,	70 LI	_			
	7,10	9,2 🗍 Sort						
	6,67	1,6 🕺 Sor						
	6,36	6,6 🛃 Ren						

Option 1:

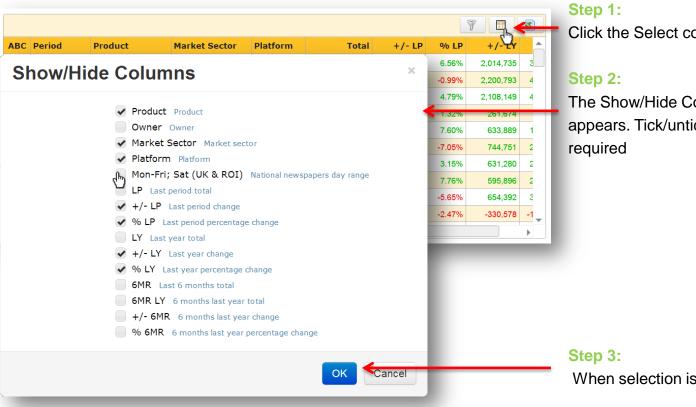
Click on a column header to sort by a column. Click again to toggle between ascending and descending or;

Option 2:

Hover on a column title and an arrow will appear. Click on the arrow and the drop down menu will appear. Select your preference.

Show/Hide Columns





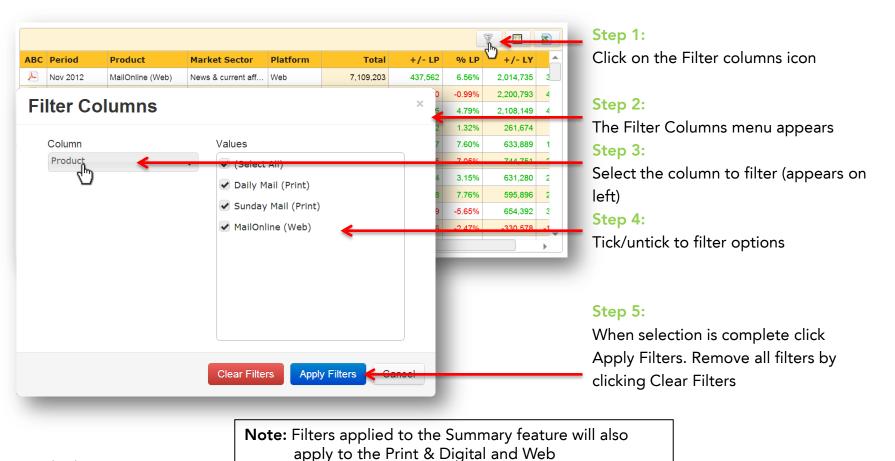
Click the Select columns icon

The Show/Hide Columns menu appears. Tick/untick the columns

When selection is complete click OK

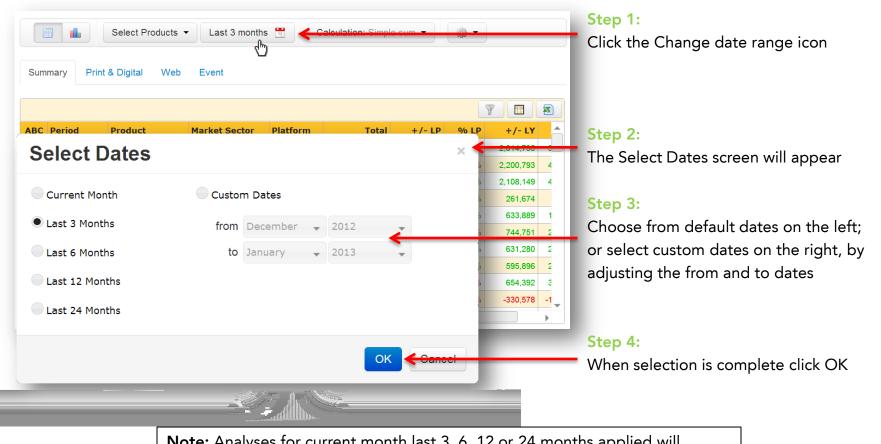
Filtering





Last 3 months 😁 Changing Dates





Note: Analyses for current month last 3, 6, 12 or 24 months applied will automatically update with the release of new data. Analyses with custom dates applied **will not be updated** with the release of new data.

Platform

Drag and Drop



Dec 2012 Telegraph News & current aff United Kin 203,878,957 20,074,413 - Product × Impressions (monthly) Uniques (monthly) Product: Mirror Group Digital Unique Browsers: 51,332,637 9,941,710 Dec 2012 Mirror Group Digital News & current aff United Kin 9,941,710 Dec 2012 Mirror Group Digital News & current aff United Kin 9,941,710 Dec 2012 Mirror Group Digital News & current aff United Kin 9,941,710 Dec 2012 Mirror Group Digital News & current aff United Kin 9,904,674 Group Digital News & current aff United Kin 9,329,792 Oct 2012 Group Digital News & current aff United Kin 9,329,792 Oct 2012 Group Digital News & current aff Other Cou 6,689,208 Oct 2012	+/- L 37,0: ,926,00 ,551,5!
Dec 2012 Telegraph News & current aff United Kin 203,878,957 20,074,413 - Product × Impressions (monthly) Uniques (monthly) Impressions (monthly) Uniques (monthly) Product: Mirror Group Digital Unique Browsers: 51,332,637 9,941,710 Dec 2012 Mirror Group Digital News & current aff United Kin 9,941,710 Dec 2012 Mirror Group Digital News & current aff United Kin 9,941,710 Dec 2012 Mirror Group Digital News & current aff United Kin 9,904,674 Group Digital News & current aff United Kin 9,329,792 Oct 2012 Group Digital News & current aff United Kin 9,329,792 Oct 2012 Group Digital News & current aff Other Cou 6,689,208 Oct 2012	,551,5
Period Product Market Sector Region Impressions (monthly) Uniques (monthly) Period Product: Mirror Group Digital Unique Browsers: 51,332,637 9,941,710 Dec 2012 Mirror Group Digital News & current aff United Kin 9,941,710 Dec 2012 Mirror Group Digital News & current aff United Kin 9,941,710 Nov 2012 Mirror Group Digital News & current aff United Kin 9,904,674 Group Digital News & current aff United Kin 9,329,792 Oct 2012 Group Digital News & current aff United Kin 9,329,792 Oct 2012 Group Digital News & current aff Other Cou 6,989,208 Oct 2012	
Period Product Market Sector Region Impressions (monthly) Uniques (monthly) Product: Mirror Group Digital Unique Browsers: 51,332,637	
Dec 2012 Mirror Group Digital News & current aff United Kin 9,941,710 Dec 2012 Mirror Group Digital News & current aff Other Cou 8,546,660 Nov 2012 Mirror Group Digital News & current aff United Kin 9,904,674 r Group Digital News & current aff United Kin 6,620,593 Nov 2012 r Group Digital News & current aff United Kin 9,329,792 Oct 2012 r Group Digital News & current aff United Kin 9,329,792 Oct 2012 r Group Digital News & current aff Other Cou 6,989,208 Oct 2012	
Dec 2012 Mirror Group Digital News & current aff United Kin 9,941,710 Dec 2012 Mirror Group Digital News & current aff Other Cou 8,546,660 Nov 2012 Mirror Group Digital News & current aff United Kin 9,904,674 Group Digital News & current aff United Kin 6,620,593 Nov 2012 Group Digital News & current aff United Kin 9,329,792 Oct 2012 Group Digital News & current aff Other Cou 6,989,208 Oct 2012	
Dec 2012 Mirror Group Digital News & current aff Other Cou 8,546,660 Nov 2012 Mirror Group Digital News & current aff United Kin 9,994,674 Group Digital News & current aff Other Cou 6,620,593 Nov 2012 Group Digital News & current aff United Kin 9,329,792 Oct 2012 Group Digital News & current aff Other Cou 6,989,208 Oct 2012	
Nov 2012 Mirror Group Digital News & current aff United Kin 9,904,674 Group Digital News & current aff Other Cou 6,620,593 Nov 2012 Group Digital News & current aff United Kin 9,329,792 Oct 2012 Group Digital News & current aff Other Cou 6,989,208 Oct 2012	
Group Digital News & current aff Other Cou 6,620,593 Nov 2012 Group Digital News & current aff United Kin 9,329,792 Oct 2012 Group Digital News & current aff Other Cou 6,680,208 Oct 2012 Group Digital News & current aff Other Cou 6,989,208 Oct 2012	1,5
r Group Digital News & current aff United Kin 9,329,792 Cot 2012 r Group Digital News & current aff Other Cou 6,989,208 - Oct 2012	4
Group Digital News & current aff Other Cou 6,989,208 - Oct 2012	
	Mir
auo Browners: 171 130 560	Mir Mir
due blowsels. 171,130,360	
(Unique Browsers: 210,945,125 Product: gr	Mir

Step 1:

Click on a column header and hold down left-click

Step 2:

Continue to hold down and move the cursor above table and release

Step 3:

Click on the arrow to expand a section

Note: Drag and drop feature only available in Print & Digital, Web or Event. Add more columns to your drag and drop to increase your analysis. Analysis is hierarchical based on order of columns dropped

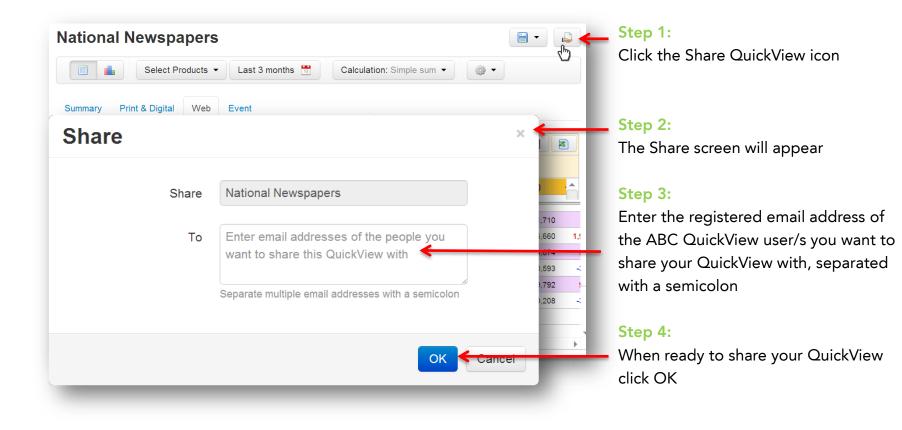




		Select I	Products 🔹 🎼 🖉	ast 3 months 🛅	Calculatio	n: Simple sum 🔻				3	Click on the Save to QuickViews
	Summary	Print & Digital	Web Event								the drop down menu will appear
7 🗖 🖻	Drag a col	ump and drop it	nere to group by that colu	Imp							Select Save or Save As option
+/- LY % LY 🔺	Period	Product	Market Sector	Platform	Region	Category	Rate	No Issues	Total	+/- LP	96
-6,970 -6.63%	Dec 2012	The Sunday Ti	Sunday Quality	Print	Republic of I	Average Net Circu	At Full	4	98,131	-3,719	-3.6
	Dec 2012	The Sunday Ti	Sunday Quality	Print	Republic of I	Average Net Circu	Pre-Pa	. 4	1	0	
-48,820 -8.40%	Dec 2012	The Sunday Ti	Sunday Quality	Print	England, W	Average Net Circu	At Full	4	532,064	-14,984	
-383 -100 00%	Dec 2012	The Sunday Ti	Sunday Quality	Print	England, W	Average Net Circu.	At Les	4	0	0 4,311	Step 2:
ave								×	0.050	4,311	
avc									44,290	-271	The Save screen will appear
									0	-2 -1	
									3,758	-326	
		Title	ational Newsp	anore					36,981 6,200	-2,460	
			allonal Newsp	apers	(—)		6,200	- 186	
									179,509	-564	
									2,399	-203	
	Descri	otion l	ast 3 months						27,855	-3,876 -	
									12,918	-213	
									17	-12 -	
							10		2,065	-292 -	
									0	-1 -1	
									218,723	-3,874	-1.7
									1,565	-120	Step 4:
						ОК	Ca	INCOL			Step 4.
							- Ua	moor			Upon completion click OK

Note: Saved QuickViews saves the parameters of analysis not the data. As daily data updates are released the saved QuickViews are automatically updated.

17



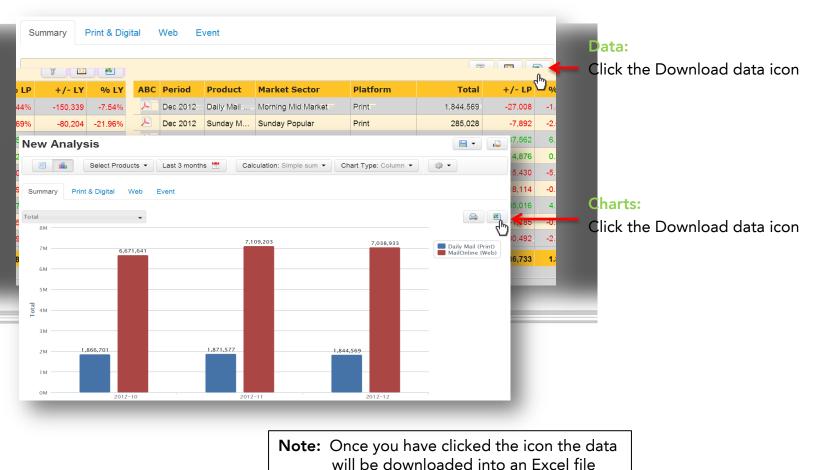
Note: Your QuickViews must be *saved* before you share them.

QuickViews can only be shared with other QuickView users









Definitions



Launchpad	- home page
My QuickView	- a central repository containing both saved and shared QuickViews
New Analysis	- complete new search/analysis with no default filters applied
Saved QuickView	- repository containing your saved analyses . Parameters of analysis are saved not the data
Shared QuickView	- repository containing saved analyses shared with you by other ABC QuickView users
ABC Report Store	- contains ABC QuickViews which you can download, save and share
Group	- collection of products belonging to a common brand/ownership e.g. Guardian or Times
Market Sector	- group of products with a common theme eg. computing, men's lifestyle, children's magazines or National Newspapers
Owner	- a media owner e.g. News International, Conde Nast and Haymarket
Platform	- media platform e.g. Print, Digital Editions, Digital Publications, Web or Event
Product	- name of a certified newspaper, magazine, digital editions, digital publications, website or event etc

Definitions



Main Navigation

LP	- last period
LY	- last year
6MR	- last 6 months average total
6MRLY	- 6 months last year average total
%6MR	- 6 months percentage change compared to last year
Print & Digital only	
Rate	- applied metric rate e.g. basic cover price, basic annual rate
Category	- type of distribution e.g. single copy subscription, non-controlled free circulation, unique browsers
Web only	
Impressions	- monthly page impressions
Uniques	- monthly unique browsers

Definitions



Chart Definitions	
-------------------	--

Period Delta	- change compared to the previous period
Period % Change	- percentage change compared to the previous period
Year Delta	- total change compared to the same period last year
Year % Change	- percentage change compared to the same period last year
6 Monthly Rolling Average	- average total of the last 6 months
Rolling Average Yearly Delta	- change compared to the previous year's 6 month average total
Rolling Average Yearly % Change	- percentage change compared to the previous year's 6 month average total





Have a question or need some help, contact us at

- Email: <u>abcpost@abc.org.uk</u>
- Phone: +44 (0) 1442 200 736